Components for system solutions



8562/54-2275-160 Art. No. 214989





- Residual current monitoring and tripping in the event of overvoltage
- Combination of residual current circuit breaker and miniature circuit breaker: Saves space, reduces installation requirements
- · Good current limiting in the event of a short circuit

MY R. STAHL 8562C



The R. STAHL Series 8562 residual current circuit breaker with overcurrent release is a residual current circuit breaker and 2-pole switching miniature circuit breaker in one: It measures residual currents and triggers in the event of overvoltage, thereby protecting the conductors in your systems from overload, earth faults and short circuits. Its excellent current limiting feature reduces the load on the conductor in the event of a short circuit.

Technical Data

Explosion Protection	
Application range (zones)	1, 2
IECEx gas certificate	IECEx PTB 06.0062U
IECEx gas explosion protection	Ex de IIC T5 Gb
IECEX firedamp certificate	IECEx PTB 06.0062U
IECEx firedamp protection	Ex de I Mb
ATEX gas certificate	PTB 02 ATEX 1049 U
ATEX gas explosion protection	
ATEX firedamp certificate	PTB 02 ATEX 1049 U
ATEX firedamp protection	
FMus certificate	3033692
cFM certificate	3033692C
cCSA certificate	1850696
Electrical Data	
Rated operational voltage AC	133 230 V
Rated operational current	16 A
Rated operational current	16 A (T5)
Rated switching capacity	10 kA
Type of voltage	AC
Rated residual current	0.03 A
Auxiliary contacts	Error signal
Auxiliary contacts 2	1 change-over contact
N-pole present	No
Tripping characteristic	С
No. of poles	2
Mechanical Data	
Degree of protection (IP)	IP20

Components for system solutions



Residual current Miniature circuit breaker Miniature circuit breaker 8562/54-2275-160 Art. No. 214989

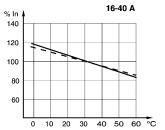
Mechanical Data

Enclosure material	Epoxy resin
Length	156 mm
Length in inches	6.14 in
Depth of cut-out	125 mm
Mounting depth in inches	4.92 in
Weight	1.8 kg
Weight	3.97 lb


Technical Drawings - Subject to Alterations



Fault signal contact 1 change-over contact for error (only for types 8562/54-2465-160-4 and 8562/54-2475-4: After the switch trips, the fault message contact can be reset manually)

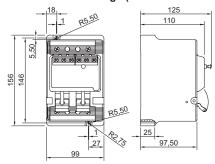


Correction factors for ambient temperatures which



Dimensional Drawings (All Dimensions in mm [inches]) - Subject to Alterations

deviate from 30 °C



8562/54-...., 2-pole with auxiliary contact

We reserve the right to make alterations to the technical data, dimensions, weights, designs and products available without notice. The illustrations cannot be considered binding.