
Components for system solutions

MCB Miniature circuit breaker

8530/1-MCB-STS103-D4-000-3 Art. No. 309602



MY R. STAHL 8530A



R. STAHL 8530 series miniature circuit breakers are overcurrent devices that also provide good current limiting for short circuits and a high switching capacity of 10, 15 or 25 kA. This results in a low load on cables and a high selectivity for upstream fuses. The components have a modular design and are therefore available in 1- to 4-pole versions and for rated currents of 0.5-63 A. The maximum installation capacity is 4.5 subunits.

Technical Data

Explosion Protection	
Application range (zones)	1, 2
Application range (Zone) note	For use in Zone 21/22 when protected by Ex tb/tc enclosure
IECEx gas certificate	IECEx FMG 19.0029U
IECEX gas certificate	IECEx FMG 19.0029U
IECEx gas explosion protection	Ex db eb IIC Gb
ATEX gas certificate	FM19ATEX0191U
ATEX gas certificate	FM19ATEX0191U
ATEX gas explosion protection	🐼 II 2 G Ex db eb IIC Gb
Certificates	ATEX (FM), Brazil (ULB), China (CQST), IECEx (FM)
Declaration of conformity	China (CCC)
Electrical Data	
Rated operational voltage AC	230/400 ∨
Rated operational current	4 A
Frequency	50/60 Hz
Rated switching capacity	10 kA
Electrical service life	2 x 10 ⁴
Mechanical service life	2 x 10 ⁴
1st auxiliary function	without
1st auxiliary function for AC rated voltage	-
1st auxiliary function for rated current	-
max.	
2nd auxiliary function	without
2nd auxiliary function voltage max. DC	-
Tripping characteristic	D
No. of poles	3-pole





8530/1-MCB-STS103-D4-000-3 Art. No. 309602

Ambient	Conditions

Amplent Conditions	
Ambient temperature	-25 °C 55 °C
Ambient temperature	-13°F +131°F
Ambient temperature note	Deviating ambient temperatures based on current certificates available on request
Mechanical Data	
Degree of protection (IP) (IEC 60529)	IP2X
Enclosure material	Thermoplast
Connection cross section min.	1.5 mm ²
Connection cross-section max.	25 mm ²
Connection cross-section AWG min.	16 AWG
ACROSS	4 AWG
Connection cross-section 2 min.	1.5 mm ²
Connection cross-section 2 max.	10 mm ²
Connection cross-section 2 AWG min.	16 AWG
Connection cross-section 2 AWG max.	8 AWG
Min. tightening torque	2 Nm
Max. tightening torque	3 Nm
Connection cross-section note	 2-conductor connection (upper and lower chamber at the same time): upper and lower chamber max. 16 / 10 mm² (A maximum difference of one cross section may be clamped between the upper and lower chamber.) The permitted combinations of connection cross-sections can be found in the operating
Width	instructions.
Width, inches	
	instructions.
Length	instructions. 83 mm
Length Length in inches	instructions. 83 mm 3.27 in
	instructions. 83 mm 3.27 in 165 mm
Length in inches	instructions. 83 mm 3.27 in 165 mm 6.5 in
Length in inches Depth of cut-out	instructions. 83 mm 3.27 in 165 mm 6.5 in 138.3 mm
Length in inches Depth of cut-out Mounting depth in inches	instructions. 83 mm 3.27 in 165 mm 6.5 in 138.3 mm
Length in inches Depth of cut-out Mounting depth in inches Weight	instructions. 83 mm 3.27 in 165 mm 6.5 in 138.3 mm
Length in inches Depth of cut-out Mounting depth in inches Weight Mounting / Installation	instructions. 83 mm 3.27 in 165 mm 6.5 in 138.3 mm 5.44 in -
Length in inches Depth of cut-out Mounting depth in inches Weight Mounting / Installation Tightening torque	instructions. 83 mm 3.27 in 165 mm 6.5 in 138.3 mm 5.44 in - 2 – 3 Nm

Technical Drawings – Subject to Alterations

2/1 4/3 6/5 3-pole, without auxiliary contact

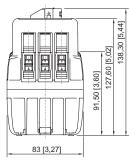
Components for system solutions

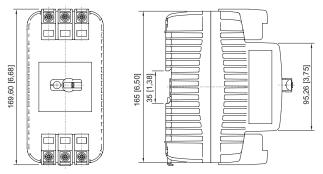
MCB Miniature circuit breaker



8530/1-MCB-STS103-D4-000-3 Art. No. 309602

Dimensional Drawings (All Dimensions in mm [inches]) - Subject to Alterations





8530/1; 3 horizontal pitches

Accessories

4-way locking device		Art. No.
Not a	A lock-out/tag-out hasp for individually locking the component using up to four cylinder locks.	227232
Cylinder lock	1	Art. No.
	for closing (bracket Ø 3)	107115
Fastening set		Art. No.
	A fastening set for fastening the component on the mounting plate without a DIN rail	276618

We reserve the right to make alterations to the technical data, dimensions, weights, designs and products available without notice. The illustrations cannot be considered binding.