Installation equipment Ex d cabinet/empty enclosure EXpressure



8280/.-62-2.21-2 Art. No. 267378



- Cost savings thanks to low weight and small installation area
- · Easily adapted should there be any changes to an order
- More installation space thanks to a big installation volume
- · More compact and more flexible machine and system design
- More control functions available
- · Shorter planning and project turnaround times
- · Low operating and maintenance costs
- · Higher system availability and increased productivity

MY R. STAHL 8280A



The new EXpressure technology safely dissipates explosion pressure in cabinets, control stations and other enclosures via flow channels. As a result, the lightweight and compact EXpressure enclosure, manufactured in accordance with industrial cabinet dimensions with a control panel made from industrial components, can be positioned as close as possible to the process for Zones 1 and 2.

Technical Data

Explosion Protection			
Application range (zones)	1, 2		
IECEx gas certificate	8280/0: 8280/5:		
IECEx gas explosion protection	8280/0: Ex db sb IIB Gb 8280/5: Ex db eb ia [ia Ga] ib [ib Gb] mb op pr [op is] sb IIB T5T3 Gb		
ATEX gas certificate	8280/0: 8280/5:		
ATEX gas explosion protection	8280/0: 🐼 II 2 G Ex db sb IIB Gb 8280/5: 🐼 II 2 G Ex db eb ia [ia Ga] ib [ib Gb] mb op pr [op is] IIB T5T3 Gb		
Certificates	ATEX (BVS), ATEX (PTB), IECEx (BVS), IECEx (PTB)		
Electrical Data	·		
Rated operational voltage AC	11 kV		
Rated operational current	1250 A (T3)		
Power dissipation Ta 40° C	T3 = 3200 W T4 = 800 W T5 = n/a		
Power dissipation Ta 50° C	T4 = 500 W T3 = 2800 W T5 = n/a		
Power dissipation Ta 60° C	T4 = 200 W T3 = 2500 W T5 = n/a		
Ambient Conditions	·		
Ambient temperature Ta	-40 °C ≤ Ta ≤ +60 °C		
Mechanical Data	1		
Degree of protection (IP)	IP66		
External protective conductor connection	M10		
Cover seal	Silicone		

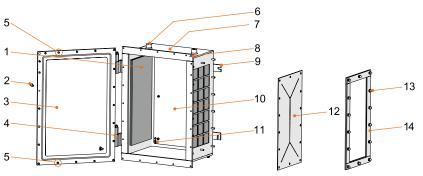
2025-01-13 V 0.80 EN R. STAHL Schaltgeräte GmbH | Am Bahnhof 30 | 74638 WALDENBURG Tel. +49 7942 943 1700 | +49 7942 943 1777 | Email: sales.de@r-stahl.com | r-stahl.com

8280/.-62-2.21-2 Art. No. 267378

Мес	han	ical	Data

Size of cover screw 1	M12
Size of cover screw 2	M10
Ring bolt for cover	M14
Ring bolt for enclosure	M20
Material	Stainless steel
Connection cross-section max.	300 mm ²
Cover mounting	Screws
Protective conductor connection size	M6
Protective conductor connection labelling	Internal/external on enclosure
Cover thickness	12 mm
Inner dimensions (WxHxD)	1000 x 1400 x 700 mm
Mounting depth with base plate	696 mm
Hinge	with
volume	980 dm ³
Weight	590 kg
Weight	1300.73 lb
Mounting / Installation	<u>.</u>
Tightening torque of cover screw 1	32 N · m

Technical Drawings – Subject to Alterations



1 = grid 2 = cover screw

3 = enclosure cover

4 = hinge 5 = mounting point for retaining lugs 6 = mounting point for transport lug 7 = enclosure 8 = positioning pin

9 = anchoring bracket 10 = base plate

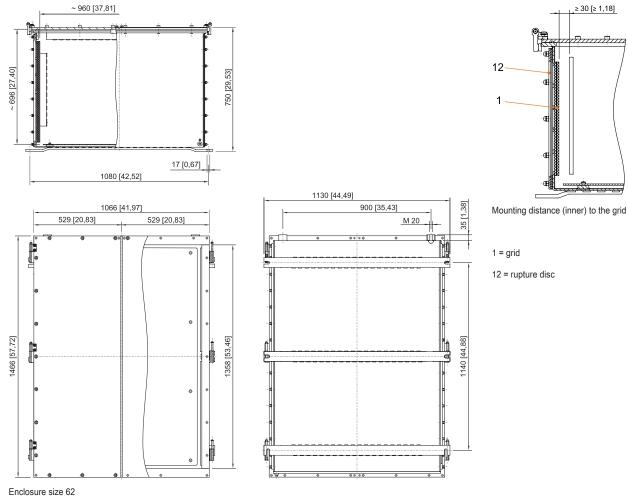
- 11 = inner earth connection of base plate
- 12 = rupture disc 13 = cap nut 14 = frame

ΤΔΙ

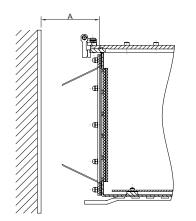


8280/.-62-2.21-2 Art. No. 267378

Dimensional Drawings (All Dimensions in mm [inches]) - Subject to Alterations



with two covers



Accessories

Retaining/transport lugs (contains two pieces)

Art. No.

Installation equipment Ex d cabinet/empty enclosure EXpressure



8280/.-62-2.21-2 Art. No. 267378

	M14, stainless steel, thread length = 10 mm, for cover SZ 62 Packaging unit: Two pieces	268427
	M20, stainless steel, thread length = 30 mm, for enclosure SZ 62 Packaging unit: Two pieces	268669

We reserve the right to make alterations to the technical data, dimensions, weights, designs and products available without notice. The illustrations cannot be considered binding.